Finance Summit

Select Board, School Committee, Appropriation Committee, Capital Expenditures Committee January 30, 2025 7:00 PM

Estabrook Hall, Cary Memorial Building, 1605 Massachusetts Avenue, Lexington - Hybrid Participation*

AGENDA

ITEMS FOR INDIVIDUAL CONSIDERATION

- 1. FY2026 Preliminary Budget and Financing Plan
- Capital Expenditures Committee Preliminary Report: FY2026 Proposed Capital Projects

ADJOURN

1. Anticipated Adjournment

8:30pm

Meeting Packet: https://lexington.novusagenda.com/agendapublic/

*Members of the public can attend the meeting from their computer or tablet by clicking on the following link at the time of the meeting:

https://lexingtonma.zoom.us/j/82013535294?pwd=mGvKYC9PHOT8ByUHHa0a18jNRhRXpf.1

iPhone one-tap: +13017158592,,82013535294#,,,,*848540#

Phone +1 646 876 9923 Meeting ID: 820 1353 5294

Passcode: 848540

An Act Relative to Extending Certain State of Emergency Accommodations: https://www.mass.gov/theopen-meeting-law

The next regularly scheduled meeting of the Select Board will be held on Monday, February 3, 2025 at 6:00pm via hybrid participation.

Hearing Assistance Devices Available on Request
All agenda time and the order of items are approximate and subject to change.



LEXINGTON BOARD OF SELECTMEN MEETING

AGENDA ITEM TITLE:

FY2026 Preliminary Budget and Financing Plan

PRESE	ENTER:		ITEM UMBER:
	Kosnoff, Assistant Town for Finance	IX.	I.1
<u>SUMM</u>	ARY:		
Staff will (White E	provide a brief overview of the Town Manager's F'sook).	Y2026 Preliminary Budget & Financing	Plan
<u>SUGGI</u>	ESTED MOTION:		
FOLLO	OW-UP:		
DATE A	AND APPROXIMATE TIME ON AGENDA:		
1/30/202		-	
1/50/202			
	CHMENTS:		
	escription	Type	
■ Wh	ite Book Presentation FY2026_	Backup Material	

Town of Lexington



FY2026 Preliminary Budget & Financing Plan

Budget Summit III

January 30, 2024



FY2026 Revenue Allocation Summary

(in	thousands)	Summit II			Summit III			
1	Total Revenues	\$ 310,900		\$	311,154			
2	Less: FY2025 School Budget Less: FY2025 Municipal Budget	\$ 140,508		\$	140,508			
3	(inc.Community Center)	\$ 49,311		\$	49,311			
4	Less: Shared Expenses	\$ 81,487		\$	80,977			
5	Less: Set-Asides	\$ 32,894		\$	32,894			
6	Total Base Budget	\$ 304,200		\$	303,690			\$ Change
7	Total New Revenue to be Allocated	\$ 6,700		\$	7,464		\$	764
8	School Alloc./ FY2026 Total	\$ 4,959	74.0%	\$	5,525	74.0%		
				_				
9	Muni Alloc. / FY2026 Total	\$ 1,740	26.0%	\$	1,939	26.0%		
9	Muni Alloc. / FY2026 Total Summit II	\$ 1,740 Revenue Allocation	26.0% %Inc vs PY		1,939 nitial Budget Request	26.0% %Inc vs PY		Surplus/ Shortfall)
10	Summit II	\$ Revenue	%Inc vs		nitial Budget	%Inc vs		
10	Summit II	Revenue Allocation	%Inc vs PY	lı	nitial Budget Request	%Inc vs PY	(;	Shortfall)
10	Summit II FY2026 School budget	\$ Revenue Allocation 145,467	%Inc vs PY 3.5% 3.5%	\$ \$	nitial Budget Request 147,500	%Inc vs PY 5.0% 4.9%	\$ \$	(2,033)
10	Summit II FY2026 School budget FY2026 Municipal budget	\$ Revenue Allocation 145,467 51,051 Revenue	%Inc vs PY 3.5% 3.5% %Inc vs	\$ \$	nitial Budget Request 147,500 51,742	%Inc vs PY 5.0% 4.9% %Inc vs	\$ \$	(2,033) (691) Surplus/



Summary of Revenue Allocation Changes from Summit II

Original	Revised	V	/ariance	Description
\$310,899,763	\$311,154,210	\$	254,447	Updated State Aid (+\$142K); Available Funds (+\$77K); refined Indirects (+\$35K)
		\$	254,447	Total Revenue Increase/ (Decrease)
\$ 3,747,035	\$ 3,606,312	\$	(140,723)	Updated Minuteman assessment, per preliminary budget
\$41,412,958	\$ 41,147,189	\$	(265,769)	Updated Health Benefits assuming 11% premium increase
\$ 6,035,947	\$ 5,983,068	\$	(52,879)	Updated debt service projections
\$ 15,239,743	\$ 15,189,172	\$	(50,571)	Revisions to Facilities shared service budget (inc \$20K PIR)
		\$	(509,943)	Change in Shared Expenses Increase/ (Decrease)
		\$	764,390	Net Positive Impact on Revenue Allocation
	74% 26%	\$ \$	•	Additional School Allocation Additional Town Allocation

The FY2026 budgets proposed by the Town Manager and Superintendent of Schools provide for a <u>Balanced Town Budget</u>

Revenue Summary	F	Y2025 Recap	FY2026 Projected	\$ Change	% Change
Tax Levy	\$	239,807,037 \$	249,002,213 \$	9,195,176	3.8%
State Aid	\$	20,451,907 \$	21,022,716 \$	570,809	2.8%
Local Receipts	\$	16,209,388 \$	17,039,873 \$	830,485	5.1%
Available Funds*	\$	17,280,345 \$	24,514,859 \$	7,234,514	41.9%
Revenue Offsets	\$	(1,953,708) \$	(2,360,640) \$	(406,932)	20.8%
Enterprise Funds (Indirect)	\$	1,873,817 \$	1,935,189 \$	61,372	3.3%
Total General Fun	d \$	293.575.390 \$	311.154.210 \$	17.578.820	6.0%

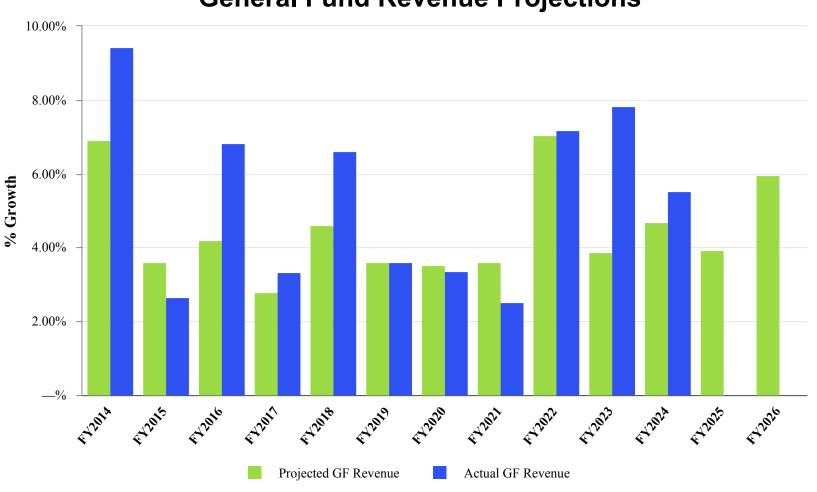
Expenditure Summary	FY2025 F Appropriated			FY2026 ecommended Budget	\$ Change	% Change
Lexington Public Schools	\$	140,508,367	\$	146,033,333	\$ 5,524,966	3.9%
Minuteman High School	\$	3,406,395	\$	3,606,312	\$ 199,917	5.9%
Shared Expenses	\$	72,296,815	\$	77,370,757	\$ 5,073,942	7.0%
Municipal Departments	\$	49,271,323	\$	50,995,275	\$ 1,723,953	3.5%
Cash Capital-Tax Levy and Available Funds	\$	16,875,899	\$	21,524,216	\$ 4,648,317	27.5%
Other**	\$	11,216,591	\$	11,624,317	\$ 407,726	3.6%
Total - General Fund Only	\$	293,575,390	\$	311,154,210	\$ 17,578,820	6.0%

^{*} Available Funds reflects one-time revenue sources, primarily Free Cash.

^{**} Other expenses are primarily set-asides into reserves including the Capital Stabilization Fund, OPEB Trust, and SPED Reserve.

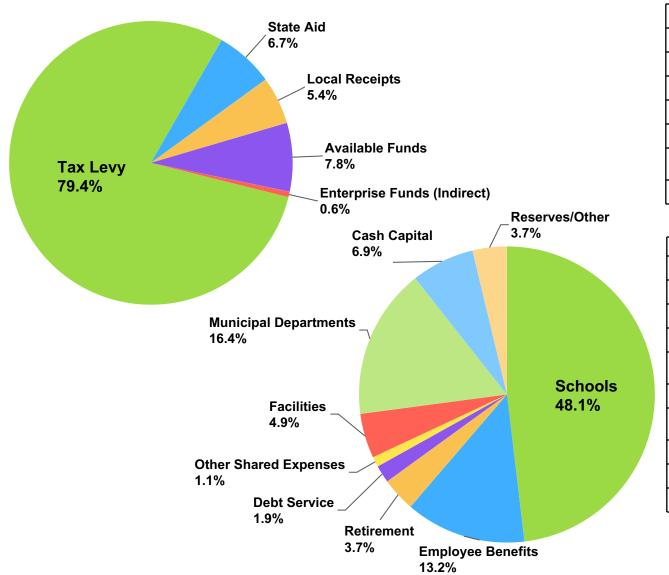


General Fund Revenue Projections





FY2026 Balanced Budget



FY2026 Revenue Summary											
Tax Levy	\$	249,002,213									
State Aid	\$	21,022,716									
Local Receipts	\$	17,039,873									
Available Funds	\$	24,514,859									
Revenue Offsets	\$	(2,360,640)									
Enterprise Funds (Indirects)	\$	1,935,189									
Total	\$	311,154,211									

FY2026 Expense Summary											
Schools	\$	149,639,645									
Employee Benefits	\$	41,147,189									
Debt Service	\$	5,983,068									
Retirement	\$	11,521,504									
Other Shared Expenses	\$	3,417,696									
Facilities	\$	15,189,172									
Municipal Departments	\$	51,107,404									
Cash Capital	\$	21,524,216									
Reserves/Other	\$	11,624,317									
Total	\$	311,154,211									



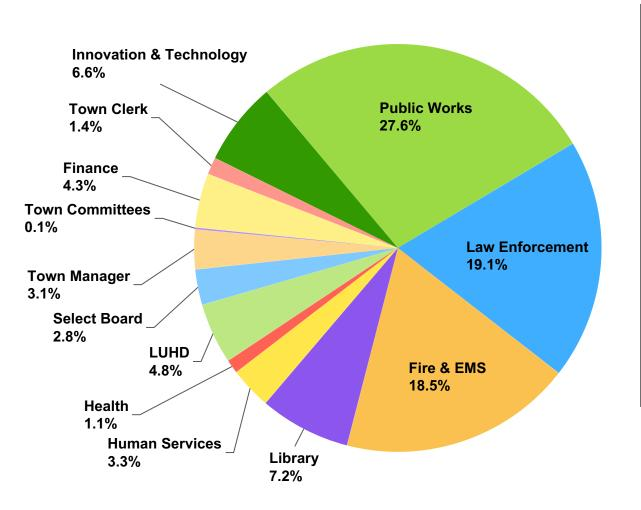
FY2026 Municipal Department Budget Summary

Municipal Budgets	FY2025 Appropriated	I	FY2026 Recommended Budget	\$ Change	% Change
Public Facilities*	\$ \$ 14,565,854		15,189,172	\$ 623,318	4.3%
Municipal Departments:					
Public Works	\$ 13,085,106	\$	13,971,800	\$ 886,693	6.8%
Police	\$ 9,536,323	\$	9,745,978	\$ 209,655	2.2%
Fire	\$ 9,289,900	\$	9,458,988	\$ 169,088	1.8%
Library	\$ 3,460,565	\$	3,691,461	\$ 230,896	6.7%
Human Services	\$ 1,513,939	\$	1,703,597	\$ 189,658	12.5%
Health	\$ 545,148	\$	561,024	\$ 15,876	2.9%
Land Use Department	\$ 2,442,606	\$	2,465,236	\$ 22,630	0.9%
Select Board	\$ 1,388,634	\$	1,439,529	\$ 50,895	3.7%
Town Manager	\$ 1,664,840	\$	1,609,722	\$ (55,119)	(3.3)%
Salary Adjustment Account	\$ 294,179	\$	_	\$ (294,179)	(100.0)%
Town Committees	\$ 72,910	\$	73,120	\$ 210	0.3%
Finance	\$ 2,172,178	\$	2,206,218	\$ 34,040	1.6%
Town Clerk	\$ 680,819	\$	692,479	\$ 11,660	1.7%
Innovation & Technology	\$ 3,124,175	\$	3,376,124	\$ 251,949	8.1%
Total Municipal Departments	\$ 49,271,322	\$	50,995,276	\$ 1,723,952	3.5%

^{*}Public Facilities is a shared service



FY2026 Municipal Department Budget Highlights



FY2026 Bud	get Sui	mmary
Public Works	\$	14,083,928
Law Enforcement	\$	9,745,978
Fire & EMS	\$	9,458,988
Library	\$	3,691,461
Human Services	\$	1,703,597
Health	\$	561,024
LUHD	\$	2,465,236
Select Board	\$	1,439,529
Town Manager	\$	1,609,722
Town Committees	\$	73,120
Finance	\$	2,206,218
Town Clerk	\$	692,479
Innovation & Technology	\$	3,376,124
To	tal \$	51,107,404



Balancing the FY2026 Municipal Budget

Municipal Budgets	FY2026 Initial Request	FY2026 Delete		FY2026 Add		FY2026 Recommended Budget	
Public Facilities*	\$ 15,169,172	(\$ —	\$	20,000	\$ 15,189,172	
Municipal Departments:							
Public Works	\$ 13,971,800					\$ 13,971,800	
Police	\$ 9,745,978					\$ 9,745,978	
Fire	\$ 9,458,988					\$ 9,458,988	
Library	\$ 3,691,461					\$ 3,691,461	
Human Services	\$ 1,703,597					\$ 1,703,597	
Health	\$ 561,024					\$ 561,024	
Land Use Department	\$ 2,465,236					\$ 2,465,236	
Select Board	\$ 1,439,529					\$ 1,439,529	
Town Manager	\$ 1,657,335	3	\$ (47,613)			\$ 1,609,722	
Salary Adjustment Account	\$ _					\$ _	
Town Committees	\$ 73,120					\$ 73,120	
Finance	\$ 2,206,218					\$ 2,206,218	
Town Clerk	\$ 692,479					\$ 692,479	
Innovation & Technology	\$ 3,376,124					\$ 3,376,124	
Total Municipal Departments	\$ 51,042,889	Ç	\$ (47,613)	\$		\$ 50,995,276	

^{*}Public Facilities is a shared service.

Total does not include \$112K Shared Exp.for Refuse & Recycling Collection for School & Muni. Buildings



FY2026 Municipal Department Budget Highlights

- The Municipal Budget includes contractual increases for three of the Town's large service agreements:
 - Townwide Composting Program: This budget will maintain this program for 4,000 households in FY2026 at the cost of \$396,000, of which \$165,000 will funded with ARPA funds.
 - Public Transportation: This budget includes new contractual rates for the Lexpress Bus Service, which includes replacement of the bus fleet. The new 5year contract has been awarded and will begin during FY2026.
 - Public Access Television: This budget allocates \$200,000 of tax levy support to maintain current levels of service, up from \$100,000 in FY2025. This amount of General Fund support is expected to increase in future budget cycles.
- Set Asides include \$24K for funding for a Solar Study to assess suitability of solar installations in municipal parking lots and \$200K for pruning and/or removal of Street Trees that have been identified as dead or unhealthy by a recent street tree inventory.



Town Manager's Recommended FY2026 Program Improvements

Program	Department Requests	Recommended	Not Recommended
Total General Fund Requests	\$2,057,838	\$244,000	\$1,813,838
Non-General Fund			
Water/Sewer Enterprise	\$50,000	\$50,000	\$
Recreation Enterprise	\$180,000	\$80,000	\$100,000
Tourism Revolving Fund	\$42,475	\$—	\$42,475
Total Non-General Fund	\$272,475	\$130,000	\$142,475
Combined Requests Total	\$2,330,313	\$374,000	\$1,956,313

General Fund Recommended PIRs include:

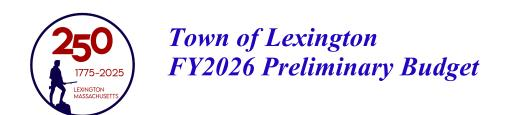
- \$20K for Solar Panel inspections and maintenance at school and municipal buildings
- \$200K for Street Tree Pruning & Removal (one-time from Free Cash)
- \$24K for a Solar Assessment of parking lots (one-time from Free Cash)

Non General Fund Recommended PIRs include:

- \$50K for a Water & Sewer Rate Study
- \$80K for drainage improvements at Pine Meadows Golf Course

Revenues Set-Aside for Designated Expenses - FY2026

		Т	ax Levy	F	Free Cash	Other	Total
1	Set-Aside for Unanticipated Current Fiscal Year Needs	\$	_	\$	200,000	\$ _	\$ 200,000
2	Unallocated	\$	_	\$	1,603,333	\$ _	\$ 1,603,333
3	Other Post-Employment Benefits (OPEB)	\$	_	\$	2,079,721	\$ _	\$ 2,079,721
4	Cash Capital	\$	750,000	\$	17,792,946	\$ 18,043	\$ 18,560,989
5	Appropriate into Capital Stabilization Fund	\$6	,563,050	\$		\$ _	\$ 6,563,050
6	One-time Municipal Expenses (tree maintenance)	\$		\$	200,000	\$ _	\$ 200,000
7	Special Education Reserve Fund	\$	_	\$	700,000	\$ _	\$ 700,000
6	Street Improvement Program	\$2	,726,806	\$	_	\$ _	\$ 2,726,806
7	Municipal Building Envelope and Systems	\$	236,421	\$		\$ _	\$ 236,421
8	Warrant Articles	\$	_	\$	24,000	\$ _	\$ 24,000
9	Subtotal	\$1	0,276,277	\$	22,600,000	\$ 18,043	\$ 32,894,320
10	Contribution to Pension Fund	\$	_	\$	400,000	\$ _	\$ 400,000
11	Grand Total	\$1	0,276,277	\$:	23,000,000	\$ 18,043	\$ 33,294,320

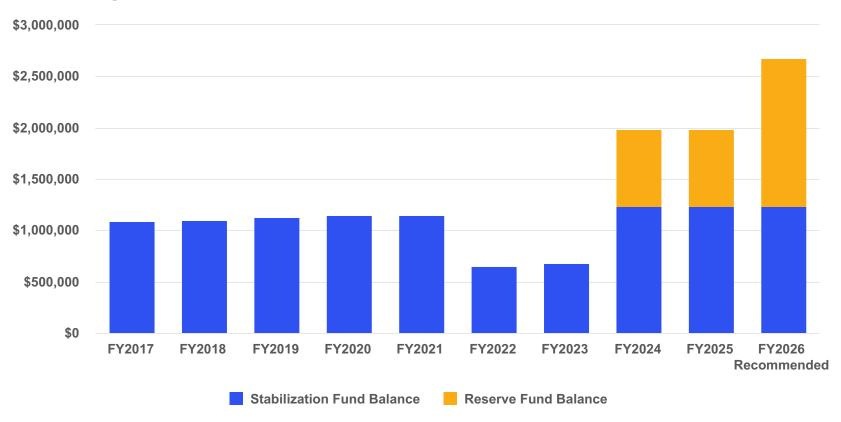


Appropriate Into Reserve Funds

Lexington Pension Fund	\$11,521,504
Current Balance (11/30/2024)	\$257.39 million
Post-Employment Benefits Fund	\$2,087,029
- Current Balance (12/31/2024)	\$37.93 million
Capital Stabilization Fund	\$6,563,050
Current Balance (12/31/2024)	\$41.84 million
Special Education Reserve Fund	\$700,000
Current Balance (12/31/2024)	\$750,000



Special Education - Stabilization Fund & Reserve Fund*



The Special Education Reserve Fund was established in at the 2023 Annual Town Meeting.



Capital Stabilization Fund Balance History





Recommended Capital Budget - FY2026

Capital Requests Summary										
	Free Cash/ Tax Levy	Other Funding Sources	Debt	Total	Other**					
General Fund	\$21,506,173	\$ —	\$ —	\$ 21,506,173	\$ —					
Excluded Debt Projects	\$ —	\$ —	\$654,000,000	\$654,000,000	\$ —					
Other Funding & Chapter 90	\$ —	\$ 18,043	\$ —	\$ 18,043	\$ 964,592					
Water Enterprise	\$ —	\$ 2,634,440	\$ —	\$ 2,634,440	\$ —					
Sewer Enterprise	\$ —	\$ 1,409,931	\$ —	\$ 1,409,931	\$ —					
Recreation Enterprise	\$ —	\$ 70,000	\$ —	\$ 70,000	\$ —					
Compost Revolving Fund	\$ —	\$ —	\$ —	\$	\$ —					
Community Preservation Act*	\$ —	\$ 7,495,844	\$ —	\$ 7,495,844	\$ —					
Total (all Funds)	\$21,506,173	\$11,628,258	\$654,000,000	\$687,134,431	\$ 964,592					

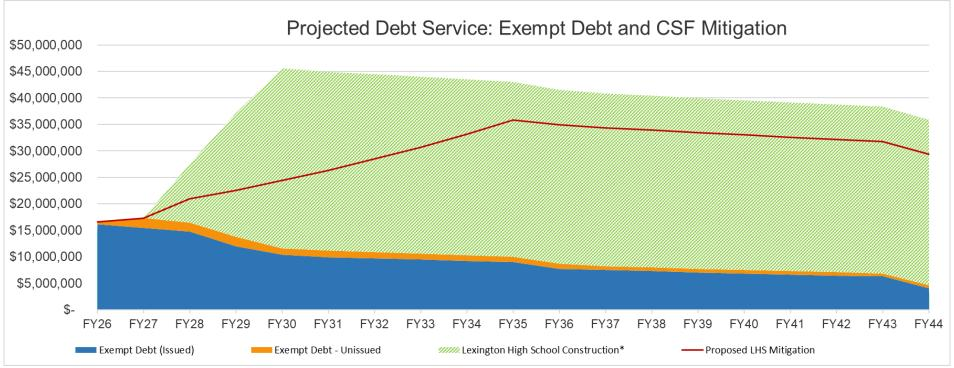
^{*}Includes both Town and non-Town CPA funded projects.

For FY2026 \$4.31 million of Capital Projects are recommended to be deferred:

- Cemetery Columbarium Construction \$450K
- Harrington Fields \$2.98 million
- Public Parking Lot Construction \$528K
- New Sidewalk Installation (partial deferred) \$250K
- Network Core Equipment \$100K

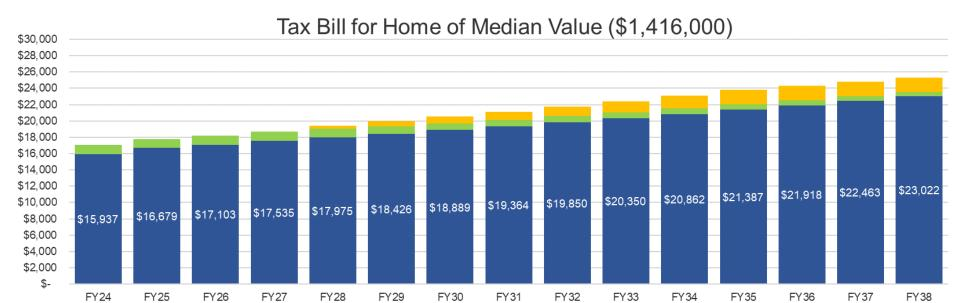
^{**}Other represents Chapter 90 Aid for street improvements. This item does not require a Town Meeting appropriation.





Authorized Exempt Debt:	FY25	FY26	FY27	FY28	FY29	FY30	FY31	FY32	FY33	FY34	FY35	FY36
Exempt Debt (Issued)	\$ 16,591,920	\$ 16,100,441	\$ 15,462,795	\$ 14,701,017	\$ 12,014,897	\$ 10,350,771	\$ 9,931,409	\$ 9,688,701	\$ 9,443,280	\$ 9,220,095	\$ 8,957,663	\$ 7,697,233
Exempt Debt - Unissued	\$ 66,692	\$ 474,250	\$ 1,814,848	\$ 1,761,463	\$ 1,708,078	\$ 1,246,360	\$ 1,211,350	\$ 1,176,340	\$ 1,141,330	\$ 1,106,320	\$ 1,071,310	\$ 998,300
Lexington High School Construction*			\$ -	\$ 11,068,363	\$ 23,447,452	\$ 33,974,150	\$ 33,782,755	\$ 33,591,361	\$ 33,399,966	\$ 33,208,572	\$ 33,017,177	\$ 32,825,783
Less: Debt Service Paid Within Levy			\$ -	\$ (6,563,050)	\$ (6,563,050)	\$ (6,563,050)	\$ (6,563,050)	\$ (6,563,050)	\$ (6,563,050)	\$ (6,563,050)	\$ (6,563,050)	\$ (6,563,050)
Total Projected Exempt Debt Service	\$ 16,658,612	\$ 16,574,691	\$ 17,277,644	\$ 20,967,793	\$ 30,607,378	\$ 39,008,231	\$ 38,362,464	\$ 37,893,352	\$ 37,421,526	\$ 36,971,937	\$ 36,483,100	\$ 34,958,265
Less: Debt Service Mitigation from CSF	\$ -	\$ -	\$ -	\$ (66,753)	\$ (8,034,254)	\$ (14,629,258)	\$ (12,033,173)	\$ (9,457,718)	\$ (6,711,041)	\$ (3,804,613)	\$ (662,390)	\$ -
Total Mitigated Debt Service All Projects	\$ 16,658,612	\$ 16,574,691	\$ 17,277,644	\$ 20,901,040	\$ 22,573,123	\$ 24,378,973	\$ 26,329,291	\$ 28,435,634	\$ 30,710,485	\$ 33,167,324	\$ 35,820,710	\$ 34,958,265





- Component of Property Tax Bill Attributable to LHS Construction (Includes within levy mitigation and CSF)
- Excluded Debt Component of Property Tax Bill
- Base Property Tax Bill + CPA Surcharge (2.5% increase annually)

		Acti	ual*							Projected*	•					
		FY24	FY25	FY26	FY27	FY28	FY29	FY30	FY31	FY32	FY33	FY34	FY35	FY36	FY37	FY38
	Base Property Tax Bill + CPA Surcharge (2.5%															
A)	increase annually)	\$ 15,937	\$ 16,679	\$ 17,103	\$ 17,535	\$ 17,975	\$ 18,426	\$ 18,889	\$ 19,364	\$ 19,850	\$ 20,350	\$ 20,862	\$ 21,387	\$ 21,918	\$ 22,463	\$ 23,022
	Component of Property Tax Bill Attributable to Existing															
B)	Excluded Debt	\$ 1,110	\$ 1,121	\$ 1,120	\$ 1,168	\$ 1,112	\$ 927	\$ 784	\$ 753	\$ 734	\$ 715	\$ 698	\$ 678	\$ 588	\$ 556	\$ 542
	Component of Property Tax Bill Attributable to LHS															
C)	Construction (Includes within levy mitigation and CSF)	\$ -	\$ -	\$ -	\$ -	\$ 300	\$ 598	\$ 864	\$ 1,026	\$ 1,187	\$ 1,360	\$ 1,543	\$ 1,743	\$ 1,774	\$ 1,762	\$ 1,749
	Total Excluded Debt	\$ 1,110	\$ 1,121	\$ 1,120	\$ 1,168	\$ 1,412	\$ 1,525	\$ 1,647	\$ 1,779	\$ 1,921	\$ 2,075	\$ 2,241	\$ 2,420	\$ 2,362	\$ 2,318	\$ 2,290
D)	Total Tax Bill for Home of Average Value	\$ 17,047	\$ 17,801	\$ 18,223	\$ 18,703	\$ 19,387	\$ 19,951	\$ 20,536	\$ 21,143	\$ 21,772	\$ 22,425	\$ 23,103	\$ 23,807	\$ 24,280	\$ 24,781	\$ 25,312
E)	\$ Change from Prior Year (Total Property Tax Bill)		\$ 753	\$ 422	\$ 480	\$ 684	\$ 564	\$ 585	\$ 607	\$ 629	\$ 653	\$ 678	\$ 704	\$ 473	\$ 501	\$ 532
F)	% Change from Prior Year (Total Property Tax Bill)		4.4%	2.4%	2.6%	3.7%	2.9%	2.9%	3.0%	3.0%	3.0%	3.0%	3.0%	2.0%	2.1%	2.1%



FY2026 Capital Highlights

- New Lexington High School Construction funds for a new Lexington High School. Current cost estimates approximate the cost at \$654,000,000. This project will be requested at the Fall 2025 Special Town Meeting and will require a successful Debt Exclusion vote.
- Central Administration Building Demolition This request for \$3,550,000 is to demolish the Central Administration Building at 146 Maple Street.
- Park Improvements Athletic Fields \$3,197,904 for athletic fields at 146 Maple Street. The design for this new field complex is currently underway and will consider natural grass and synthetic field surfaces, parking, lighting and other amenities.
- Lincoln Park Field Improvements This request for \$1,950,000 will conduct an end-of-life synthetic turf replacement and reconstruction of athletic Field #3 at Lincoln Park.
- Replacement Pumper Truck This request for \$1,100,000 is to replace the department's 2004 reserve pumper truck.
- Affordable Housing Trust (AHT) Funding This request for \$3,000,000 is to fund the Lexington Affordable Housing Trust (AHT) from the Town's Community Preservation Act (CPA) funds.



Affordable Housing Trust

	F	Y2024 Actual	FY2025 Estimated*	FY2026 Budgeted
Beginning Fund Balance	\$	_	\$ 952,900	\$ 4,284,463
Income:				
T.M. Appropriations from CPA	\$	1,500,000	\$ 3,200,000	\$ 3,000,000
Transfers from Available Funds	\$	565,371	\$ 129,749	\$ 133,641
Interest Earned	\$	57,461	\$ 21,814	\$ 5,000
Fee Revenue & Other Income	\$		\$ _	\$ _
Total Income	\$	2,122,833	\$ 3,351,563	\$ 3,138,641
Expenses:				
Affordable Housing Creation/Acquisition/Buy-down	\$	1,150,000	TBD	TBD
Administrative Expenses	\$	19,933	\$ 20,000	\$ 20,000
Total Expenses	\$	1,169,933	\$ 20,000	\$ 20,000
Ending Fund Balance	\$	952,900	\$ 4,284,463	\$ 8,356,004

^{*}FY2025 Estimates are as of 12/31/2024

Project Name	FY2026 Projection		FY2027 Projection		FY2028 Projection		FY2029 Projection		FY2030 Projection		Total	
Total LexHAB Requests	\$	3,800,000	\$	3,840,000	\$	882,000	\$	926,100	\$	972,405	\$	10,420,505
Lexington Housing Authority	\$	50,000	\$	50,000	\$	500,000	\$	1,300,000	\$	1,300,000	\$	3,200,000
MBTA/SRD Buy-down	\$	3,500,000	\$	2,250,000	\$	750,000	\$	800,000	\$	850,000	\$	8,150,000
Resident Support	\$	200,000	\$	220,000	\$	230,000	\$	240,000	\$	250,000	\$	1,140,000
AH Creation/Acquisition	\$	500,000	\$	2,000,000	\$	1,000,000		TBD		TBD	\$	3,500,000
Administrative Expenses	\$	100,000	\$	200,000	\$	100,000	\$	100,000	\$	100,000	\$	600,000
Total Projected Funding Requests	\$	8,150,000	\$	8,560,000	\$	3,462,000	\$	3,366,100	\$	3,472,405	\$	27,010,505

Building Shuffle Update

FY2025 ATM Appropriation:

 173 Bedford Street Renovation - \$6.0 million (abatement and construction are currently out to bid)

FY2026 Proposed Budget:

- Central Administration Building Demolition \$3.55 million
- Harrington Fields Construction \$3.2 million (original request \$6.2 million);
 \$1.2 million CPA;
 \$2.0 million Gen Fund (discuss deferral of Gen Fund)

Proposed Updated Timeline:

- March September 2025 Renovation of 173 Bedford St.
- October 2025 Central Admin moves to 173 Bedford St.
- **November/December 2025 -** Fall STM & Debt Exclusion Referendum for LHS project (possible appropriation for Harrington Fields; or propose for 2026 ATM with CPA).
- November Spring 2026 Demolition of CA building & Site Work at 146 Maple St.
- July Fall 2026 Construction of new Harrington Fields
- Late Summer/ Fall 2027 Center Rec Fields come offline/ Harrington Fields open for play (up to a year later than originally anticipated)



Policy Discussions

- Capital Planning for Municipal Capital with CPA Funds balancing municipal between uses (Historic Resources, Affordable Housing, Open Space & Recreation)
- Funding of Recreation Capital Needs if CPA or Enterprise funds are not available
- Continue to Set Aside Tax Levy/ New Levy Growth Into the Capital Stabilization
 Fund there is an implied trade-off between managing tax increases/LHS impact and maintaining a level service budget
- Future Deferral of Capital Projects in the 5-year Capital Plan to manage debt
- Potential New Fee Revenue:
 - Stormwater Enterprise if the new EPA permit requires significant investment in stormwater management this may be necessary to comply
 - Composting & Bulky/White Good Removal may be necessary if the cost of existing services continues to increase or to add new services such as composting
- Changes in Current Levels of Municipal and School Services are there current services the community can accept forgoing to avoid an override or other change above
- Operating Override past guidance has been to balance the budget without an operating override; should staff continue with this assumption



Items Open/ In Process

- Free Cash Current FY2023 estimate of \$23,000,000 has not yet been certified by the Department of Revenue. Adjustments will be reflected in cash capital/debt service.
- Minuteman Assessment Budget to be voted by Minuteman School Committee.
- **Health Insurance Premiums** Are estimated at an 11% increase over FY2025, final amounts may differ.
- Final Cost Estimates for Lexington High School The current cost estimate for LHS construction is \$654 million. This estimate will continue to be refined through schematic design and a final estimate will be available prior to Fall 2025 Special Town Meeting and the debt exclusion referendum.
- Final Design for Harrington Fields Community engagement and the design for fields at Harrington School are underway; final recommended project scope and cost estimate are to-be-determined.
- Other Additional changes may be identified through the budget deliberation process.



Next Steps

- January 31, 2025- February 7, 2025 Municipal and School staff to respond to questions on operating and capital budgets; ongoing budget deliberations
- February 14, 2025 Select Board to vote FY2026 recommended budget
- On or Before February 25, 2025 The final recommended budget will be distributed electronically to the Select Board, Appropriation Committee, Capital Expenditures Committee and Town Meeting Members. Printed copies to follow the week of March 3rd.
- March 24, 2025 Town Meeting Begins
- On or Before March 26, 2025 Town Meeting may consider financial articles

LEXINGTON BOARD OF SELECTMEN MEETING

AGENDA ITEM TITLE:

Capital	Expenditures	Committee -	 Preliminary 	Report:	FY2026	Proposed	Capital	Projects
C top return		~ · · · · · · · · ·		- 10 p 0 1 11 .		op 00 - u	Cupiton	

PRESENTER:

ITEM
NUMBER:

Charles Lamb, CEC Chair

SUMMARY:

Charles Lamb may provide an updated on Capital Expenditures Committee - Preliminary Report: FY2026 Proposed Capital Projects.

SUGGESTED MOTION:

n/a

FOLLOW-UP:

n/a

DATE AND APPROXIMATE TIME ON AGENDA:

1/30/2025

LEXINGTON BOARD OF SELECTMEN MEETING

AGENDA ITEM TITL	<u>E:</u>		
Anticipated Adjournme	nt		
PRESENTER:			<u>ITEM</u> NUMBER:
SUMMARY:			
SUGGESTED MOTIO	<u>N:</u>		
FOLLOW-UP:			
DATE AND APPROXI	MATE TIME ON AGEND	A:	
1/30/2025	8:30pm		

LEXINGTON BOARD OF SELECTMEN MEETING

AGENDA ITEM TITLE:

Meeting Information

PRESENTER:

ITEM
NUMBER:

Sub Item:

Meeting Packet: https://lexington.novusagenda.com/agendapublic/

*Members of the public can attend the meeting from their computer or tablet by clicking on the following link at the time of the meeting: https://lexingtonma.zoom.us/j/82013535294? pwd=mGvKYC9PHOT8ByUHHa0a18jNRhRXpf.1

iPhone one-tap: +13017158592,,82013535294#,,,,*848540#

Phone +1 646 876 9923 Meeting ID: 820 1353 5294

Passcode: 848540

An Act Relative to Extending Certain State of Emergency Accommodations: https://www.mass.gov/the-open-meeting-law

The next regularly scheduled meeting of the Select Board will be held on Monday, February 3, 2025 at 6:00pm via hybrid participation.

SUMMARY:

SUGGESTED MOTION:

FOLLOW-UP:

DATE AND APPROXIMATE TIME ON AGENDA:

1/30/2025